

SUMMER IS A SEASON – MAKE IT A WAY OF LIFE!

DYNAMIC HULL DESIGN

The sculptured hull provides excellent performance whilst giving light and space to the interior.

TWO OPENING ROOF SECTIONS

Maximum versatility and comfort for the guests. Shade and sun where you need them.

TWO SUNBEDS FORE AND AFT

For maximum guest comfort convert the cockpit table into a large additional sunbed.

COMFORT FOR UP TO 8 PEOPLE

6 seats in the cockpit on the U-shaped sofa and a double co-pilot seat accommodate 8 passengers.


HIGHEST CEILINGS BELOW DECK

The ceiling height in the cabins and saloon is unique in this category and gives plenty of space and light.

BIGGEST BEDS IN ITS CATEGORY

Two fully equipped private cabins and an unrivalled bed size for a sport boat in the 33 foot category.





Entertainment whenever you want. Comfort wherever you stay. The S330 delivers the performance of a sportscruiser: agile, speedy, exciting. Yet behind her racy profile hides a spacious two-cabin motor yacht measuring up to much bigger boats. It's time to enjoy.



1-6 . .







enjoy the LIGHT feel the

combine functionality with SPACE DESIGN



FUN AT FIRST SIGHT: GREAT DESIGN CAN BE THAT SIMPLE.


Take a look at the \$330, and your holidays have already started. Her dynamic hull promises plenty of thrilling moments, whilst her sleek and lightweight look immediately creates the mood for an easygoing time out.



















The S330 features an interior so versatile that it is defined only by your needs. For example, you can order your yacht without bulkhead between the saloon and forward cabin, which creates a single living area giving an enhanced feeling of space – and you still have the benefit of a separate cabin in the rear.

As with all Sealine motor yachts, the cabins invite you also to explore their impeccable appointments. High-quality finish and great attention to detail is evident from bow to stern. Rich materials are found throughout including leather and stainless steel.

ut d d s e e at o t



PRINCIPAL DIMENSIONS according to ISO 8666

10.31 m	33' 10"
10.31 111	35 10
9.99 m	32' 9"
3.50 m	11' 6"
3.39 m	11' 1"
2.67 m	8' 9"
1.20 m	3' 11"
0.98 m	3' 2"
1.85 m	6'0"
570 l	125 UK gal
202	44 UK gal
6.14 t	6.0 UK t
В	
8	
	3.50 m 3.39 m 2.67 m 1.20 m 0.98 m 1.85 m 570 l 202 l 6.14 t B

ENGINE STANDARD

1 x Volvo Penta	D6 330 hp,	Duoprop	Sterndrive	27/28 knots*
Propeller: G3				

ENGINE OPTIONS

1 x Volvo	Penta	D6 400	hp,	Duoprop	Sterndr	ive	31/32	knots*
Propeller:	: G2							

2 x Volvo Penta D3 220 hp, Duoprop Sterndrive 31/32 knots^{*} Propeller: IH4







LOWER DECK



*All performance figures are given in good faith and are intended as an indication. These figures cannot be guaranteed as top speed in particular is affected by the cleanliness of the hull, conditions of the propellers, weight carried and air/sea temperature. SEALINE reserves the right to change specifications in line with the company policy of improvement through research and development. Errors and omissions expected. Please check with your dealer for a full list of inclusions.

This brochure is not contractual. The yachts depicted partly comprise special equipment not included in the standard scope of supply. Illustrations may not correspond with current versions. Subject to alterations in design and equipment without notice and errors excepted. Exterior Photos: Nico Krauss, Interior Photos: Alexander Hartmann. Design: smz GmbH


		ш	C	
\square	ΓA	I L		
_			_	



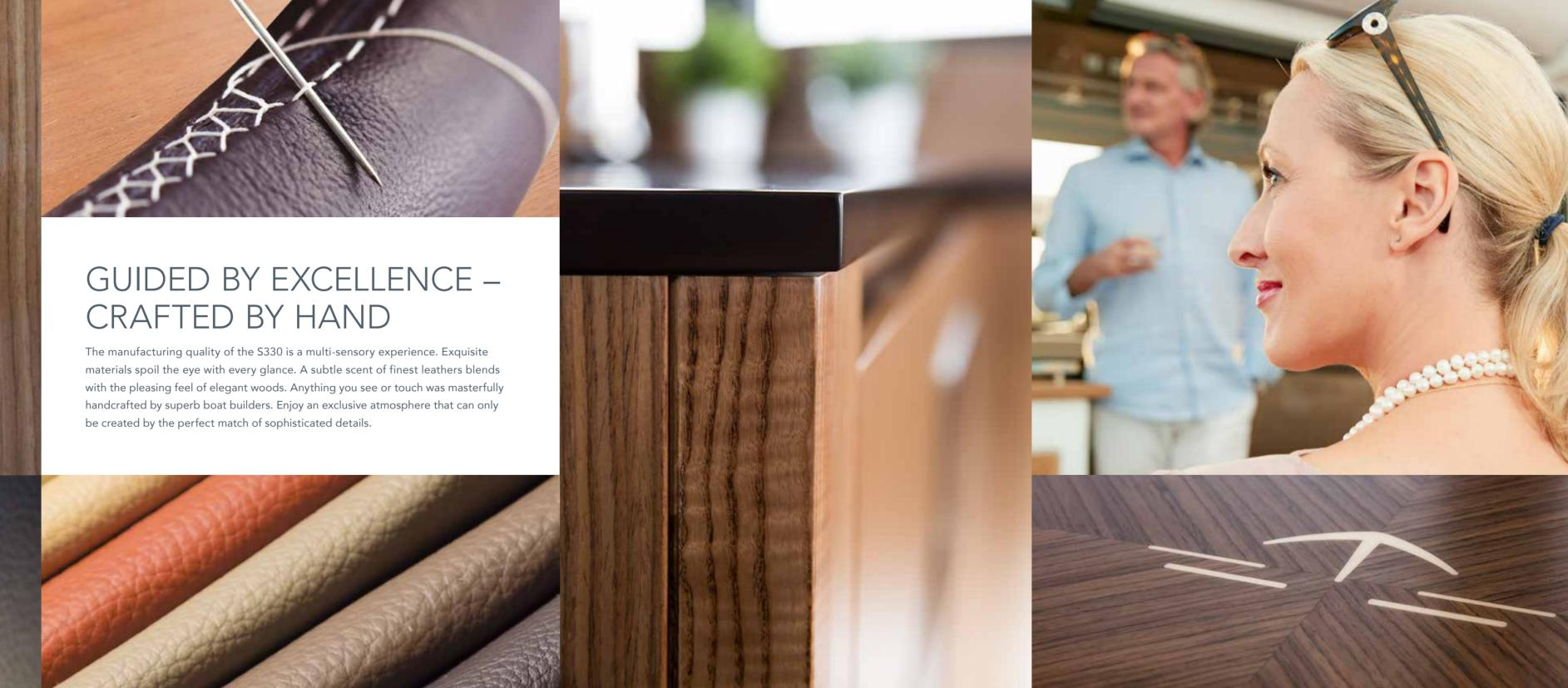
ELTERIOPTE


GREAT DESIGNERS CREATED YOUR S330. BE ONE OF THEM.

There are countless ways to kit out the interior of your yacht. No matter what materials you choose: Quality will always be first class. Carefully selected fabrics, exquisite floorings and a wide range of well-balanced colours create an ambience you'll enjoy anew every day.















GERMAN PRECISION AND PASSION FOR THE SEA. THAT'S WHAT A SEALINE IS MADE OF.

At our Sealine shipyard in Greifswald we have perfected the interplay between state-of-the-art manufacturing techniques and skilled employees.

The outstanding people in our team perform their work with enormous experience, a deep understanding of the customer and great dedication.

In addition, we are thrilled to cooperate with our British partner Bill Dixon. Working closely with our concept design team, the award-winning naval architect is creating a new range of innovative Sealine models.

Above all, we believe that what holds true for the experienced boater, also holds true for us as boat builders. Beyond the individual skill, there is something which genuinely binds all of us at Sealine: A great passion for the sea.





SPORTER EASE GENTLE BREESE

ES.

C

SPEEDING

C330 C430 C530 F430 F530 S330

F

B



www.sealine.com

BRIO

Sealine Ladebower Chaussee 11 D-17493 Greifswald